Experimental Search for Neutron to Mirror Neutron Oscillations as an Explanation of the Neutron Lifetime Anomaly

L. J. Broussard, ^{1,*} J. L. Barrow, ^{2,†} L. DeBeer-Schmitt, ¹ T. Dennis, ³ M. R. Fitzsimmons, ^{1,2} M. J. Frost, ¹ C. E. Gilbert, ¹ F. M. Gonzalez, ¹ L. Heilbronn, ⁴ E. B. Iverson, ¹ A. Johnston, ² Y. Kamyshkov, ² M. Kline, ⁵ P. Lewiz, ² C. Matteson, ² J. Ternullo, ² L. Varriano, ⁶ and S. Vavra, ² Poepartment of Physics, University of Tennessee, Knoxville, Tennessee 37831, USA, ³ Department of Physics and Astronomy, East Tennessee State University, Johnson City, Tennessee 37614, USA, ⁴ Department of Nuclear Engineering, University of Tennessee, Knoxville, Tennessee 37996, USA, ⁵ Department of Physics, The Ohio State University, Columbus, Ohio 43210, USA, ⁶ Department of Physics, University of Chicago, Chicago, Illinois 60637, USA

(Received 11 November 2021; revised 25 March 2022; accepted 4 May 2022; published 27 May 2022)

An unexplained $> 4\sigma$ discrepancy persists between "beam" and "bottle" measurements of the neutron lifetime. A new model proposed that conversions of neutrons n into mirror neutrons n', part of a dark mirror sector, can increase the apparent neutron lifetime by 1% via a small mass splitting Δm between n and n' inside the 4.6 T magnetic field of the National Institute of Standards and Technology Beam Lifetime experiment. A search for neutron conversions in a 6.6 T magnetic field was performed at the Spallation Neutron Source which excludes this explanation for the neutron lifetime discrepancy.

DOI: 10.1103/PhysRevLett.128.212503

While observational evidence for dark matter is strong, there is not yet any confirmed direct detection, prompting a shift from the weakly interacting massive particle paradigm and motivating searches for increasingly diverse candidates [1]. The theory of a mirror sector, containing a replica of standard model (SM) particles and interactions with only common gravitational interactions with our sector [2–6], has garnered renewed attention as a viable hidden sector dark matter candidate [7–12]. The model is consistent with astrophysical observations for the abundance of dark matter if the exact symmetry between the mirror and ordinary sectors is broken with different vacuum expectation values and with a lower temperature of the mirror sector [13–15].

The theory of mirror matter has testable consequences if there are new interactions mixing the neutral singlets of SM and SM' such as the neutrino ν_R with the sterile neutrino ν_R' [13,14] or the neutron n_R with the sterile neutron n_R' [16,17], leading to oscillation effects between $\nu \leftrightarrow \nu'$ and $n \leftrightarrow n'$. Models with broken symmetry naturally include small mass nondegeneracy between the ordinary and mirror sectors. A small mass splitting between neutrons and mirror neutrons was considered in Refs. [18,19]. Neutron conversions into hidden sectors were also considered in Refs. [20,21]. Observation of $n \rightarrow n'$ would have interesting astrophysical implications for neutron stars [22–24], in particular if there is a small mass splitting [25], and for extreme energy cosmic rays [17,26]. Some constraints for neutron disappearance have been obtained with ultracold neutrons [27-34], with some controversial anomalous signals reported [32,33]. Future ultracold neutron (UCN) searches are discussed in Refs. [35,36]. An alternative approach has been proposed using the technique of cold neutron regeneration [18,37,38]. Limits have also been obtained with passing-through-walls experiments [39–41].

We report on a first experimental demonstration of the cold neutron regeneration approach at the Spallation Neutron Source (SNS), summarized previously [42,43]. This experiment addresses a new theoretical model of nondegenerate mirror dark matter [19], proposed as a potential explanation of the neutron lifetime anomaly—the disagreement between two complementary methods of neutron lifetime measurements. UCN bottle experiments use magnetic [44,45] or gravitational [46–51] traps to measure the rate of neutron disappearance, giving a mean lifetime of $879.4 \pm 0.6 \text{ s}$ [52] $(878.4 \pm 0.5 \text{ s including Ref. } [53])$. Cold neutron beam experiments detect the appearance of either protons [54–56] or electrons [57] from neutron β decay. These beam experiments find a neutron lifetime of 888.1 \pm 2.0 s, due primarily to the beam lifetime result [56], which is $> 4\sigma$ higher than the bottle experiments.

Although this difference could be attributed to some not yet understood experimental systematic effects in Ref. [56], it could be the manifestation of new physics. The neutron could decay into dark matter and lower the apparent lifetime determined in ultracold neutron bottles by $\sim 1\%$ [58,59]. These proposed decay modes have been constrained by direct searches [60–62]. Also, it has been emphasized that consistency of the current neutron β -decay dataset with Cabibbo-Kobayashi-Maskawa matrix

unitarity and superallowed nuclear decays disfavors neutron dark decay models as an explanation for the lifetime discrepancy [63–65].

Alternatively, the nondegenerate mirror dark matter model suggested instead that the beam lifetime result [55,56] is overestimated by ~1% due to the missed decays of neutrons temporarily being in the n' state [19]. In this model, the neutron n mixes with a sterile "mirror" neutron n' with a nondegenerate mass $m_{n'} = m_n \pm \Delta m$ via an oscillation described by a mixing angle θ_0 .

In beam lifetime [55,56], a cold neutron beam passes through a 4.6 T solenoidal magnet which traps the β -decay protons, and the rate of the appearance of protons is compared to the neutron flux to determine the lifetime. The model predicts that while neutrons enter and exit the magnet they pass through regions of magnetic potential which compensate for unknown mass splitting Δm , thus enhancing the $n \leftrightarrow n'$ oscillation probability. As neutrons have an enhanced probability to be found in the mirror neutron state inside the magnet, the number of neutrons β -decaying within the decay volume is reduced. Any decay products of the mirror neutrons are not detectable. The probability to be found as a mirror neutron then reduces after leaving the magnet, where neutrons are detected with a lesser impact on the flux normalization (e.g., see Fig. 3 of Ref. [19]). This results in a longer measured lifetime. The probability depends on two parameters: the mass splitting Δm and the mixing angle θ_0 between the *n* and *n'* states in vacuum. Figure 4 of Ref. [19] predicts the range of possible values of θ_0 as a function of Δm which would explain the apparently 1% higher neutron lifetime in the beam experiment than in the bottle experiments.

In Ref. [19], the probability of the $n \to n'$ transformation was only calculated in the region $\Delta m > 278$ neV, above the maximum value of magnetic field used in the beam lifetime experiment. This is an adiabatic situation as Δm is not fully offset by the magnetic field. Negative values of Δm are not consistent with the neutron lifetime anomaly. The region $\Delta m < 278$ neV was not studied due to the intense computational requirements of the calculation in the nonadiabatic regime. To correctly treat smaller positive values of Δm , we must account for the nonadiabatic Landau-Zener (LZ) transitions which occur for one neutron polarization where the magnetic potential $\mu_n B(z)$ compensates for Δm . The result of the LZ transitions depends on the initial phase at t=0 of the oscillating (n,n') system, the shape of the magnetic field profile, and on the neutron velocity vdistribution.

The time evolution of the density matrix of the (n, n') system is described by the Hamiltonian

$$H = \begin{pmatrix} V - iW - \Delta m \pm \mu_n B(z) & \epsilon \\ \epsilon & 0 \end{pmatrix}, \tag{1}$$

where V>0 and W are the real and imaginary parts, respectively, of the optical potential of the propagation media (air or the neutron absorber) and $\Delta m \equiv m_{n'} - m_n > 0$. As in Ref. [19] we define $\tan 2\theta_0 = 2\varepsilon/\Delta m$ which modifies to $\tan 2\theta_m = \tan 2\theta_0/(1 \pm \mu B/\Delta m)$ in a magnetic field. The sign \pm of the $\mu_n B$ term corresponds to the state of neutron polarization. The initial state of the density matrix at t=0 was assumed to be pure neutron. The evolution of the density matrix for the oscillating (n,n') system in the absorber material used in this experiment is described in Ref. [66].

We calculated the predicted parameter space consistent with the $(1.0 \pm 0.2)\%$ effect in the neutron lifetime for positive Δm . This calculation implements the measured magnetic field profile of the beam lifetime experiment reported in Ref. [55], assuming the magnetic field falls off as a solenoidal field. This extends the work of Ref. [19], where an idealized model of the beam lifetime magnetic field was used and only $\Delta m > 278$ neV was considered.

We designed an experimental setup, described below, to access this parameter space by leveraging higher magnetic fields and the resonance effect, and calculated the evolution for positive Δm and θ_0 down to 10^{-5} . Since the neutron beam is unpolarized, the evolution calculation was performed for both polarizations and the results were averaged. Averaging over the velocity spectrum also effectively averages over the initial phases of the oscillation.

The experiment was performed at the SNS utilizing available equipment and leveraging the Magnetism Reflectometer instrument [67,68] (which primarily focuses on research of magnetic materials). This approach uses an interaction with a strongly neutron absorbing material to collapse the oscillating (n, n') system in the magnetic field, instead of relying on the comparatively rare process of neutron β decay. In this experimental setup, the cold neutron beam passes through a Cryomagnetics, Inc., superconducting split pair magnet [69], composed of two solenoids. The magnet has a 4.8T magnetic field in the center, and peak magnetic field of 6.6T at 6.3 cm upstream and downstream of the magnet's center. A sintered boron carbide (B_4C) neutron absorber was placed in the center of the magnet. This absorber is transparent to mirror neutrons, and the nominal transmission of neutrons through the absorber assuming full density, no heterogeneity, and natural enrichment is $\sim 10^{-12}$, estimated using PHITS [70].

Figure 1 depicts an example of an individual neutron evolution (solid red line) through the experimental setup including a magnetic field profile (dashed blue line) and absorber (gray fill), with v = 500 m/s and without phase averaging, and assuming $\Delta m = 289$ neV (corresponding to the central dip in magnetic field) and $\theta_0 = 5 \times 10^{-3}$, consistent with the neutron lifetime anomaly. Under these conditions, neutrons in the initial state n would be nearly fully converted to the n' state via the nonadiabatic LZ

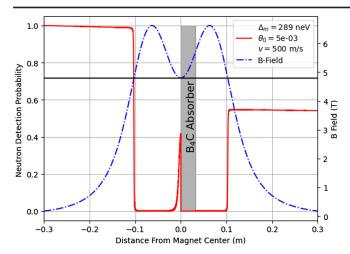


FIG. 1. Evolution of single neutron through experimental setup. Description in the text.

transition as they entered the magnet at $4.8 \, \mathrm{T}$ at $-0.1 \, \mathrm{m}$. Due to the split pair configuration of the magnet used and the particular choice of Δm there is another LZ transition at 4.8 T at the magnet center, and 60% of neutrons would be in the n' state on reaching the beam-catcher. While the n' might naively be expected to be completely sterile in matter, we note that with the full treatment of the density matrix evolution, there is some attenuation in the absorber. After the absorber, the 55% of neutrons remaining (in the n' state) would be nearly fully converted as they exited the magnet at 4.8 T at +0.1 m. Reducing θ_0 reduces the probability of conversion at each LZ transition, while the number of LZ transitions (0, 2, 3, or 4) depends on the value of Δm , indicated by where the horizontal black line crosses the blue dashed line in Fig. 1. Evidence of neutrons regenerated from mirror neutrons would appear as a difference in detector counts above backgrounds between when the magnetic field is present and absent. In the absence of $n \to n'$ oscillations, no signal above background would be detected.

The SNS operates at a nominal time-averaged proton power of 1.4 MW with a repetition rate of 60 Hz. The charge per proton pulse is measured with an accuracy of 3% [71] and is included in the instrument data stream. The time-of-flight (TOF) between the short proton pulse and the signal in the neutron detector is used to determine the individual neutrons' velocity and wavelength. Three bandwidth limiting beam choppers prevent neutrons outside the chosen wavelength band from passing and prevent frame overlap. Neutrons were selected within a wavelength interval of 2.2–5.1 Å with a center wavelength of 3.25 Å. The wavelength band was chosen to coincide with the maximum intensity of the spectrum available to the instrument.

A schematic of the experiment is shown in Fig. 2. The cold neutron beam enters the experimental hall from the left of the diagram. After exiting the beam guide, the beam is collimated by a series of B_4C slits which define the extent and divergence of the beam. A removable assembly

of stacked commercial polycarbonate (PC) $(C_{16}O_3H_{14})_n$ plates was installed for measurements requiring neutron attenuation.

Figure 1 shows the calculated magnetic field map provided by the manufacturer and the extent of the B₄C absorber installed in the center of the magnet. The absorber consisted of a long B₄C cylinder with a thick B₄C plate end cap glued to the downstream end, to serve as a "beam-catcher." A boron nitride aperature was installed at the front face of the magnet, and a B₄C aperture was installed on the downstream face of the magnet to prevent scattering outside of the beam-catcher.

Downstream of the magnet, the beam passed through a series of large apertures which reduce backgrounds from neutrons scattering in the room before encountering the instrument's neutron detector. The ³He gas-filled proportional-mode neutron detector resides within a movable shielded box. The detection efficiency is close to 90%, slightly varying with the neutron wavelength. Each neutron count is recorded as an event containing time of flight to, and pixel position of, the detection event.

Measurements were taken during a first allocation of beam time in July 2019 with the SNS operating at a proton power of 1.05 MW, devoted to characterizing the neutron beam, and a second beam allocation in August 2019 with the SNS operating at full 1.4 MW power, which included further characterizations and a search for the $n \rightarrow n'$ effect. The neutron intensity was normalized to the proton charge per frame (i.e., proton pulse window). At constant SNS proton power, the measured proton charge per frame was stable with a variation of about 0.7% full width half maximum. Time periods with beam instability and frames with proton charge outside of 1% of the mean value were rejected. An additional cut in the TOF spectrum excluded direct fast neutron events arriving at the time of the prompt proton flash.

The neutron beam profile and TOF spectrum as measured by the main detector were found to be consistent within statistics between the July and August datasets, except for a small offset due to repositioning of the detector. The magnetic field was nearly constant inside the 1 cm inner diameter of the beam-catcher, such that the beam extent and divergence inside the magnet had a small impact on the calculated conversion probability.

Since the maximum permitted neutron counting rate of the detector of 2 kcps is substantially lower than the total beam intensity, and as the detector electronics has a dead time of 4 μ s for each of the 256 vertical channels, the normalization to the neutron beam intensity was performed indirectly. We used the set of PC plates to vary the attenuation of the beam and extrapolate to zero attenuation. The neutron intensity was recorded using the main detector with 18, 20, and 24 PC plates in the July dataset. The 18 PC intensity was remeasured several times over the course of the run, including disassembly and reassembly of the stacked assembly, and the normalization was found

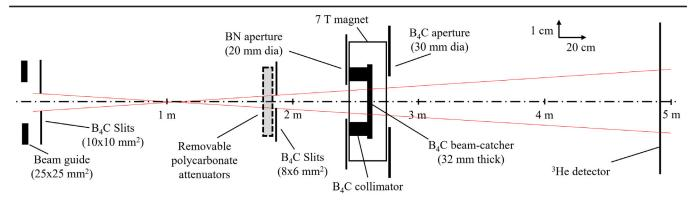


FIG. 2. Schematic of the experiment at beamline 4A at SNS. Description in the text.

to be stable to within < 0.5%. As the attenuation is mostly due to elastic scattering by hydrogen, additional scattering background was generated dependent on the number of PC plates. A 2D fit of the background to different functional forms was performed outside the beam signal region of interest (ROI), and the integral of the background function in that ROI was subtracted from the total intensity. Data were taken without attenuators but using pinholes in a Cd absorber placed 2.5 m upstream of the detector to more accurately determine the unattenuated TOF spectrum and therefore the velocity distribution, needed for calculating the LZ transition probability.

By extrapolating to the intensity with zero attenuation assuming an exponential dependence, we obtained the expected intensity incident on the B_4C beam-catcher, normalized to the integrated proton beam current. The reconstructed neutron beam intensity with no attenuation for the July 2019 measurements was found to be $(1.35\pm0.31)\times10^9~\rm n/C$ between 2.2 and 5.1 Å. The uncertainty is dominated by the systematic error from different treatments of the scattering background subtraction. This extrapolation also indicates an attenuation of $\eta=0.675\pm0.008$ for each PC plate, compared with $\eta=0.679\pm0.004$ calculated assuming cross sections from Ref. [72], consistent with the value estimated by the attenuation measurement.

The intensity calibration was performed in July 2019 at 1.05 MW proton power; however, the $n \rightarrow n'$ measurements were performed in August 2019 at a proton power of 1.4 MW. The neutron beam intensity per unit proton charge can vary depending on the properties of the neutron moderator, which is the source of the cold neutron beam, and the repeatability of the slit configurations. Therefore, our estimated intensity normalization was reduced by $78 \pm 2\%$ to $(1.05 \pm 0.31) \times 10^9$ n/C, due to the lower measured neutron intensity per MW.

To search for evidence of the $n \to n'$ transformation, we installed the B_4C beam-catcher in the magnet such that the full intensity of the neutron beam was totally absorbed. Any mirror neutrons generated in the magnetic field before the beam-catcher passed through the B_4C and were regenerated into neutrons in the magnetic field after the absorber to be

counted in the detector within the previously determined signal ROI. The polarity of the magnetic field does not change the magnitude of the effect for unpolarized neutrons since both polarizations were averaged [Eq. (14) of Ref. [19]]. Data were also taken at zero magnetic field to reduce the effect and served as a no-signal comparison. Backgrounds were dominated by neutrons scattered in the room due to incomplete shielding of the detector.

Measurements with the B_4C beam-catcher blocking the neutron beam were performed in an alternating sequence of typically 1 h runs with a magnetic field at the B_4C (magnet center) of +4.8 T, OT, and -4.8 T. No evidence of transmission of the neutron beam through the beam-catcher was observed in any configuration. The total integrated counts within the background and signal ROI at different fields were statistically equivalent (Table I).

The apparent transmission p through the beam-catcher due to neutron oscillations was taken from the difference in the total integrated counts in the ROI of (562.4 ± 5.0) n/C with magnetic field (average of both polarities) and of (558.2 ± 6.9) n/C without magnetic field to estimate an apparent signal of (4.2 ± 8.5) n/C. The difference is then divided by the incident neutron intensity of $(1.05 \pm 0.31) \times 10^9$ n/C, as described above, giving an apparent transmission of $(0.4 \pm 1.2) \times 10^{-8}$. We used the Feldman-Cousins method [73] to determine a 95% confidence limit (C.L.) on the apparent transmission of $p < 2.5 \times 10^{-8}$.

TABLE I. Neutrons detected on the main detector at different magnetic field values in the signal or background ROI, normalized to integrated proton charge. Uncertainties are statistical and represent 1 standard deviation. The background ROI counts/C includes a $+1.8\pm2.8\%$ efficiency correction.

B Field (T)	ROI	Raw Counts	Charge (C)	Counts/C
-4.8	sig	4976 ± 70	8.8	564.6 ± 8.0
+4.8	sig	7748 ± 88	13.8	561.0 ± 6.4
0	sig	6631 ± 81	11.9	558.2 ± 6.9
0	bkg	6387 ± 80	11.9	$547 \pm 16^*$

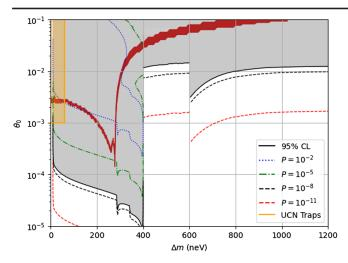


FIG. 3. The parameter space of the mirror matter model [19] excluded with 95% C.L. (gray region) and prediction consistent with the neutron lifetime anomaly (red band). Calculated probability of transmission is given by the dashed contour lines. The region 400–600 neV uses a different dataset.

The calculated probability of transmission for the oscillation process as described above is shown by the dashed contour lines in Fig. 3. The Feldman-Cousins upper limit that we measured separates Fig. 3 into the portion of Δm , θ_0 space excluded by our measurement (filled gray), where $p > 2.5 \times 10^{-8}$, from regions where we do not have statistical sensitivity (white). The features at 289 neV, 340 neV, and 400 neV correspond to the central dip, inflection points, and maximum, respectively, of the magnetic field in Fig. 1. The complex optical potential of the strongly absorbing B₄C together with the 4.8 T magnetic field creates a strong absorption resonance that reduces our sensitivity between 400 and 600 neV [66]. In this region, therefore, the normalized counts in the signal and background ROIs at B = 0 T were compared using the same procedure to obtain $p < 5.5 \times 10^{-8}$ (95% C.L.) due to fieldfree adiabatic transitions, and the calculated probability at B=0 is used for exclusion. For Δm much larger than the magnetic potential, transitions are adiabatic and the regeneration probability asymptotically approaches the magnetic field-free limit and becomes constant [19].

The red band in Fig. 3 corresponds to the parameter space that would explain the neutron lifetime anomaly. The dips in the red band at \sim 260 and 278 neV correspond to flatter regions in the beam lifetime magnetic field profile near \sim 4.3 and \sim 4.6 T respectively [55]. Above 278 neV, $n \rightarrow n'$ transitions occur adiabatically. Uncertainties due to calculational and experimental inputs to the model are negligible.

In summary, we have conducted an experiment using the novel approach of cold neutron regeneration and excluded the nondegenerate mirror matter model as an explanation for the neutron lifetime anomaly mass splittings above 10 neV. We note that the attenuation of mirror neutrons in matter is an important consideration. Our simple absorber design

mitigates this effect such that the n' transmission is only reduced by 20%, except near 500 neV where it plummets due to the absorptive resonance. Limits from an experimental study of anomalous losses per collision in UCN trap experiments [46], reinterpreted as $n \rightarrow n'$ disappearance, exclude $\theta_0 \gtrsim 10^{-3}$ [19] for mass splittings below ~60 neV (yellow box in Fig. 3). This result does not provide constraints on alternative models of $n \to n'$ oscillation, such as the minimal model where $\Delta m = 0$ but a mirror magnetic field B' is assumed [18] or models with a common neutron transition magnetic moment for n and n' components [74]. This measurement represents the first of a broad planned program using neutron scattering instruments at ORNL to search for processes violating baryon minus lepton number $\mathcal{B} - \mathcal{L}$ and \mathcal{B} by 1 unit, similar to the process $n \to \bar{n}$ which violates $\mathcal{B} - \mathcal{L}$ and \mathcal{B} by 2 units [75,76].

This research was sponsored by the U.S. Department of Energy (DOE), Office of Science, Office of Nuclear Physics (Contract No. DE-AC05-00OR22725), and by the Laboratory Directed Research and Development Program (Project No. 8215) of Oak Ridge National Laboratory, and was authored and managed by UT-Battelle, LLC, for the U.S. DOE, and in part by the U.S. DOE, Office of Science, Office of Workforce Development for Teachers and Scientists (WDTS) under the Science Undergraduate Laboratory Internship program. The publisher acknowledges the U.S. government license to provide public access under the DOE Public Access Plan (http://energy.gov/downloads/ doe-public-access-plan). J. L. Barrow was supported by the U.S. DOE, Office of Science, Office of WDTS, Office of Science Graduate Student Research (SCGSR) program. The SCGSR program is administered by the Oak Ridge Institute for Science and Education for the DOE under Contract No. DESC0014664. L. Varriano was supported by a National Science Foundation Graduate Research Fellowship under Grant No. DGE-1746045. This research used resources at the Spallation Neutron Source, a DOE Office of Science User Facility operated by the Oak Ridge National Laboratory.

^{*}broussardlj@ornl.gov

[†]Present address: Department of Physics, Massachusetts Institute of Technology, Cambridge, Massachusetts 02139, USA and Tel Aviv University, Tel Aviv, IL 69978, Israel.

^[1] M. Battaglieri *et al.*, in U.S. Cosmic Visions: New Ideas in Dark Matter (2017), arXiv:1707.04591.

^[2] I. Yu. Kobzarev, L. B. Okun, and I. Ya. Pomeranchuk, Yad. Fiz. 3, 1154 (1966) [Sov. J. Nucl. Phys. 3, 837 (1966)].

^[3] S. I. Blinnikov and M. Yu. Khlopov, Yad. Fiz. **36**, 809 (1982) [Sov. J. Nucl. Phys. **36**, 472 (1982)].

^[4] R. Foot, H. Lew, and R. R. Volkas, Phys. Lett. B **272**, 67 (1991).

^[5] H. M. Hodges, Phys. Rev. D 47, 456 (1993).

^[6] L. B. Okun, Phys. Usp. 50, 380 (2007).

- [7] Z. Berezhiani, D. Comelli, and F. L. Villante, Phys. Lett. B 503, 362 (2001).
- [8] A. Y. Ignatiev and R. R. Volkas, Phys. Rev. D **68**, 023518 (2003).
- [9] Z. Berezhiani, Int. J. Mod. Phys. A 19, 3775 (2004).
- [10] Z. Berezhiani, P. Ciarcelluti, D. Comelli, and F. L. Villante, Int. J. Mod. Phys. D 14, 107 (2005).
- [11] Z. Berezhiani, in *From Fields to Strings: Circumnavigating Theoretical Physics: A Conference in Tribute to Ian Kogan* (World Scientific, Singapore, 2005), pp. 2147–2195.
- [12] R. Foot, Int. J. Mod. Phys. A 29, 1430013 (2014).
- [13] Z. G. Berezhiani and R. N. Mohapatra, Phys. Rev. D 52, 6607 (1995).
- [14] Z. G. Berezhiani, A. D. Dolgov, and R. N. Mohapatra, Phys. Lett. B 375, 26 (1996).
- [15] K. S. Babu and R. N. Mohapatra, arXiv:2112.11443.
- [16] Z. Berezhiani and L. Bento, Phys. Rev. Lett. 96, 081801 (2006).
- [17] Z. Berezhiani and L. Bento, Phys. Lett. B **635**, 253 (2006).
- [18] Z. Berezhiani, Eur. Phys. J. C 64, 421 (2009).
- [19] Z. Berezhiani, Eur. Phys. J. C 79, 484 (2019).
- [20] M. Sarrazin, G. Pignol, F. Petit, and V. V. Nesvizhevsky, Phys. Lett. B 712, 213 (2012).
- [21] M. Sarrazin, G. Pignol, J. Lamblin, F. Petit, G. Terwagne, and V. V. Nesvizhevsky, Phys. Rev. D 91, 075013 (2015).
- [22] I. Goldman, R. N. Mohapatra, and S. Nussinov, Phys. Rev. D 100, 123021 (2019).
- [23] Z. Berezhiani, arXiv:2106.11203.
- [24] J. M. Berryman, S. Gardner, and M. Zakeri, Symmetry **14**, 518 (2022).
- [25] Z. Berezhiani, R. Biondi, M. Mannarelli, and F. Tonelli, Eur. Phys. J. C 81, 1036 (2021).
- [26] Z. Berezhiani and A. Gazizov, Eur. Phys. J. C 72, 2111 (2012).
- [27] G. Ban, T. Lefort, O. Naviliat-Cuncic, K. Bodek, S. Kistryn *et al.*, Phys. Rev. Lett. **99**, 161603 (2007).
- [28] A. P. Serebrov et al., Phys. Lett. B 663, 181 (2008).
- [29] A. P. Serebrov *et al.*, Nucl. Instrum. Methods Phys. Res., Sect. A **611**, 137 (2009).
- [30] K. Bodek *et al.*, Nucl. Instrum. Methods Phys. Res., Sect. A **611**, 141 (2009).
- [31] I. Altarev, C. A. Baker, G. Ban, K. Bodek, M. Daum *et al.*, Phys. Rev. D **80**, 032003 (2009).
- [32] Z. Berezhiani and F. Nesti, Eur. Phys. J. C 72, 1974 (2012).
- [33] Z. Berezhiani, R. Biondi, P. Geltenbort, I. A. Krasnoshchekova, V. E. Varlamov, A. V. Vassiljev, and O. M. Zherebtsov, Eur. Phys. J. C 78, 717 (2018).
- [34] C. Abel et al. (nEDM Collaboration), Phys. Lett. B 812, 135993 (2021).
- [35] N. J. Ayres et al., Symmetry 14, 503 (2022).
- [36] P. Mohanmurthy, A. R. Young, J. A. Winger, and G. Zsigmond, Symmetry 14, 487 (2022).
- [37] Z. Berezhiani, M. Frost, Y. Kamyshkov, B. Rybolt, and L. Varriano, Phys. Rev. D 96, 035039 (2017).
- [38] U. Schmidt, Proceedings of the International Workshop "Search for Baryon and Lepton Number Violations", 2007, LBNL, Berkeley, http://inpa-old.lbl.gov/blnv2/files/Saturday/Session13/Schmidt.pdf.

- [39] M. Sarrazin, G. Pignol, J. Lamblin, J. Pinon, O. Meplan, G. Terwagne, P.-L. Debarsy, F. Petit, and V. V. Nesvizhevsky, Phys. Lett. B 758, 14 (2016).
- [40] C. Stasser, G. Terwagne, J. Lamblin, O. Méplan, G. Pignol, B. Coupé, S. Kalcheva, S. Van Dyck, and M. Sarrazin, Eur. Phys. J. C 81, 17 (2021).
- [41] H. Almazán, L. Bernard, A. Blanchet, A. Bonhomme, C. Buck et al., Phys. Rev. Lett. 128, 061801 (2022).
- [42] L. J. Broussard *et al.*, in Meeting of the APS Division of Particles and Fields (2017), arXiv:1710.00767.
- [43] L. J. Broussard *et al.*, EPJ Web Conf. **219**, 07002 (2019).
- [44] V. F. Ezhov, A. Z. Andreev, G. Ban, B. A. Bazarov, P. Geltenbort, A. G. Glushkov, V. A. Knyazkov, N. A. Kovrizhnykh, G. B. Krygin, O. Naviliat-Cuncic, and V. L. Ryabov, JETP Lett. 107, 671 (2018).
- [45] R. W. Pattie, Jr. et al., Science 360, 627 (2018).
- [46] A. Serebrov et al., Phys. Lett. B 605, 72 (2005).
- [47] A. Pichlmaier, V. Varlamov, K. Schreckenbach, and P. Geltenbort, Phys. Lett. B **693**, 221 (2010).
- [48] A. Steyerl, J. M. Pendlebury, C. Kaufman, S. S. Malik, and A. M. Desai, Phys. Rev. C 85, 065503 (2012).
- [49] S. Arzumanov, L. Bondarenko, S. Chernyavsky, P. Geltenbort, V. Morozov, V. Nesvizhevsky, Y. Panin, and A. Strepetov, Phys. Lett. B 745, 79 (2015).
- [50] A. P. Serebrov, E. A. Kolomensky, A. K. Fomin, I. A. Krasnoshchekova, A. V. Vassiljev *et al.*, Phys. Rev. C 97, 055503 (2018).
- [51] A. P. Serebrov et al., JETP Lett. 106, 623 (2017).
- [52] P. A. Zyla *et al.* (Particle Data Group), Prog. Theor. Exp. Phys. **2020**, 083C01 (2020).
- [53] F. M. Gonzalez, E. M. Fries, C. Cude-Woods, T. Bailey, M. Blatnik *et al.* (UCN τ Collaboration), Phys. Rev. Lett. **127**, 162501 (2021).
- [54] J. Byrne and P.G. Dawber, Europhys. Lett. 33, 187 (1996).
- [55] J. S. Nico, M. S. Dewey, D. M. Gilliam, F. E. Wietfeldt, X. Fei, W. M. Snow, G. L. Greene, J. Pauwels, R. Eykens, A. Lamberty, J. VanGestel, and R. D. Scott, Phys. Rev. C 71, 055502 (2005).
- [56] A. T. Yue, M. S. Dewey, D. M. Gilliam, G. L. Greene, A. B. Laptev, J. S. Nico, W. M. Snow, and F. E. Wietfeldt, Phys. Rev. Lett. 111, 222501 (2013).
- [57] N. Sumi et al., J. Phys. Soc. Jpn. Conf. Proc. 33, 011056 (2021).
- [58] B. Fornal and B. Grinstein, Phys. Rev. Lett. 120, 191801 (2018); 124, 219901(E) (2020).
- [59] Z. Berezhiani, Lett. High Energy Phys. 2, 118 (2019).
- [60] Z. Tang, M. Blatnik, L. J. Broussard, J. H. Choi, S. M. Clayton *et al.*, Phys. Rev. Lett. **121**, 022505 (2018).
- [61] X. Sun et al. (UCNA Collaboration), Phys. Rev. C 97, 052501 (2018).
- [62] M. Klopf, E. Jericha, B. Märkisch, H. Saul, T. Soldner, and H. Abele, Phys. Rev. Lett. 122, 222503 (2019).
- [63] A. Czarnecki, W. J. Marciano, and A. Sirlin, Phys. Rev. Lett. 120, 202002 (2018).
- [64] D. Dubbers, H. Saul, B. Märkisch, T. Soldner, and H. Abele, Phys. Lett. B 791, 6 (2019).

- [65] B. Belfatto, R. Beradze, and Z. Berezhiani, Eur. Phys. J. C 80, 149 (2020).
- [66] Y. Kamyshkov, J. Ternullo, L. Varriano, and Z. Berezhiani, Symmetry **14**, 230 (2022).
- [67] H. Ambaye, R. Goyette, A. Parizzi, and F. Klose, Neutron News 19, 11 (2008).
- [68] V. Lauter, H. Ambaye, R. Goyette, W.-T. Hal Lee, and A. Parizzi, Physica (Amsterdam) **404B**, 2543 (2009).
- [69] 5 tesla split-pair superconducting magnet system, https://www.cryomagnetics.com/5t-split-pair-superconducting-magnet-system/ (accessed: 21-March-2022).
- [70] T. Sato et al., J. Nucl. Sci. Technol. 50, 913 (2013).

- [71] W. Blokland, G. Armstrong, C. Deibele, J. Pogge, and V. Gaidash, AIP Conf. Proc. 868, 238 (2006).
- [72] Neutron scattering lengths and cross sections, National Institute of Standards and Technology Center for Neutron Research, https://www.ncnr.nist.gov/resources/n-lengths/.
- [73] G. J. Feldman and R. D. Cousins, Phys. Rev. D **57**, 3873 (1998).
- [74] Z. Berezhiani, R. Biondi, Y. Kamyshkov, and L. Varriano, MDPI Phys. 1, 271 (2019).
- [75] K. Babu *et al.*, $|\Delta \mathcal{B}| = 2$: A State of the Field, and Looking Forward–A brief status report of theoretical and experimental physics opportunities (2020), arXiv:2010.02299.
- [76] D. G. Phillips, II et al., Phys. Rep. 612, 1 (2016).